KJ1	E	H-250x125x6x9	36箇所
	C	H-250x125x6x9	

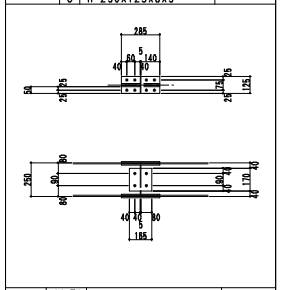

フランジ	外側	PL-9x125x285	SPL12
	内側	2PL-9x50x285	SPL16
	フィラー		
	HTB	4-M16x50	
ウェブ	SPL	2PL-6x165x170	SPL20
	フィラー		
	HTB	2-M16x45	

KJ2	E	H-300x150x6.5x9	3箇所
	C	H-300x150x6.5x9	

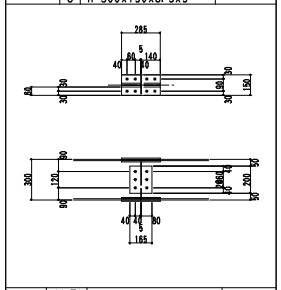

フランジ	外側	PL-9x150x285	SPL11
	内側	2PL-9x60x285	SPL15
	フィラー		
	HTB	4-M16x50	
ウェブ	SPL	2PL-6x165x200	SPL19
	フィラー		
	HTB	3-M16x45	

KJ3	E	H-496x199x9x14	1箇所
	C	H-496x199x9x14	

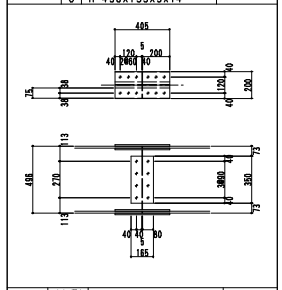

フランジ	外側	PL-12x200x405	SPL4
	内側	2PL-12x75x405	SPL6
	フィラー		
	HTB	6-M20x70	
ウェブ	SPL	2PL-9x165x350	SPL10
	フィラー		
	HTB	4-M20x55	

KJ4	E	H-346x174x6x9	2箇所
	C	H-346x174x6x9	

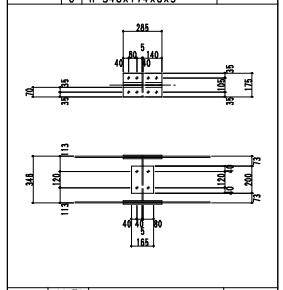

フランジ	外側	PL-9x175x285	SPL8
	内側	2PL-9x70x285	SPL14
	フィラー		
	HTB	4-M20x55	
ウェブ	SPL	2PL-6x165x200	SPL18
	フィラー		
	HTB	2-M20x50	

KJ5	E	H-600x200x11x17	1箇所
	C	H-600x200x11x17	

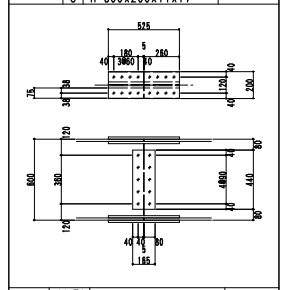

フランジ	外側	PL-16x200x525	SPL1
	内側	2PL-16x75x525	SPL3
	フィラー		
	HTB	8-M20x80	
ウェブ	SPL	2PL-9x165x440	SPL9
	フィラー		
	HTB	5-M20x60	

KJ6	E	H-396x199x7x11	14箇所
	C	H-396x199x7x11	

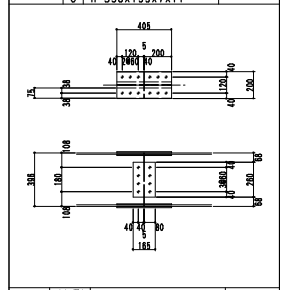

フランジ	外側	PL-9x200x405	SPL7
	内側	2PL-9x75x405	SPL13
	フィラー		
	HTB	6-M20x60	
ウェブ	SPL	2PL-6x165x260	SPL17
	フィラー		
	HTB	4-M20x50	

BJ1	H-198x99x4.5x7	18箇所

BGUS89 CGUS48 CGUS51 CGUS52
BGUS100 BGUS102 BGUS109 BGUS111
BGUS112 BGUS117 BGUS120

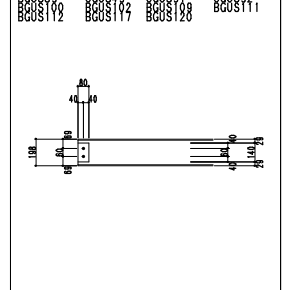

ガセット	GPL	PL-6x110x140	CGUS51
	HTB	2-M16x35	

BJ2	H-200x100x5.5x8	64箇所

GGUS3 GGUS7 BGUS90 BGUS93
BGUS94 BGUS101 BGUS104 BGUS105
BGUS106 BGUS109 BGUS110 BGUS120
BGUS121

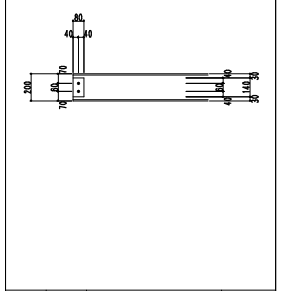

ガセット	GPL	PL-6x型切	BGUS109
	HTB	2-M16x35	

BJ3	H-248x124x5x8	8箇所

GGUS4 GGUS5 GGUS6 BGUS92
BGUS103

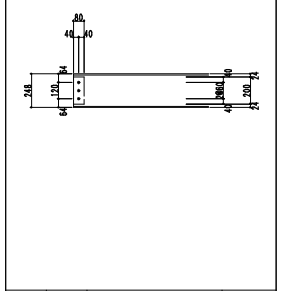

ガセット	GPL	PL-6x型切	GGUS5
	HTB	3-M16x35	

BJ4	H-250x125x6x9	50箇所

BGUS88 BGUS91 BGUS95 CGUS50
CGUS53 BGUS103 BGUS106 BGUS107
BGUS113 BGUS115 BGUS118 BGUS119

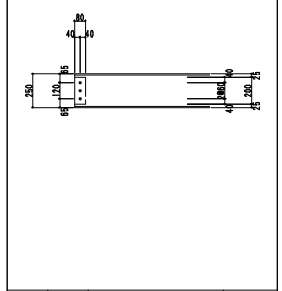

ガセット	GPL	PL-6x110x200	CGUS50
	HTB	3-M16x35	

BJ5	H-298x149x5.5x8	26箇所

BGUS19 BGUS26 BGUS35 BGUS37
BGUS38 BGUS42 BGUS43 BGUS44
BGUS54 CGUS23 CGUS33 CGUS34
CGUS40

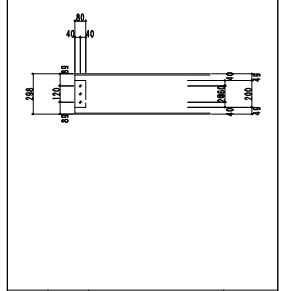

ガセット	GPL	PL-9x型切	BGUS35
	HTB	3-M20x45	

BJ6	H-300x150x6.5x9	240箇所

BGUS2 BGUS22 BGUS26 BGUS37
BGUS40 BGUS44 BGUS54
BGUS62 BGUS65 CGUS32

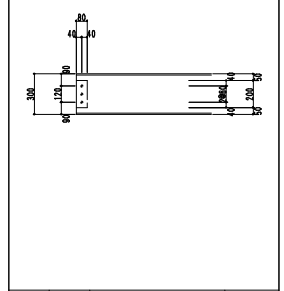

ガセット	GPL	PL-9x型切	CGUS32
	HTB	3-M20x45	

BJ7	H-346x174x6x9	53箇所

BGUS28 BGUS32 BGUS39 BGUS41
BGUS45 BGUS47 BGUS51 BGUS64

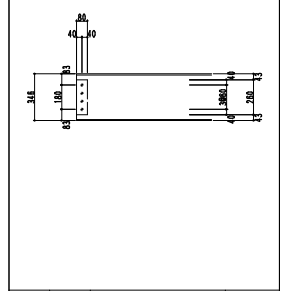

ガセット	GPL	PL-9x型切	BGUS39
	HTB	4-M20x45	

BJ8	H-350x175x7x11	12箇所

BGUS20 BGUS21 BGUS33 BGUS45
BGUS59 BGUS60

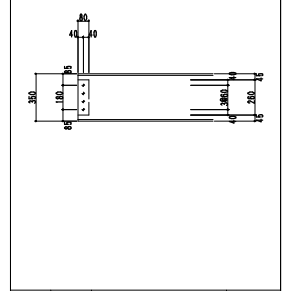

ガセット	GPL	PL-9x型切	BGUS45
	HTB	4-M20x45	

BJ9	H-396x199x7x11	59箇所

BGUS27 BGUS29 BGUS30 BGUS50
BGUS55 BGUS58 BGUS61 CGUS22
CGUS26 CGUS35

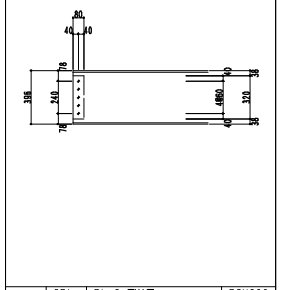

ガセット	GPL	PL-9x型切	BGUS30
	HTB	5-M20x45	

BJ10	H-400x200x8x13	6箇所

BGUS23 BGUS27 BGUS31 BGUS57

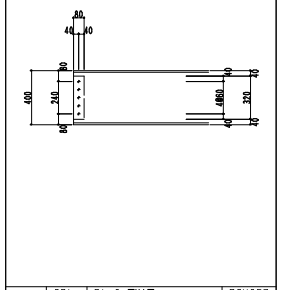

ガセット	GPL	PL-9x型切	BGUS57
	HTB	5-M20x45	

BJ11	H-446x199x8x12	26箇所

BGUS34 BGUS49 BGUS52

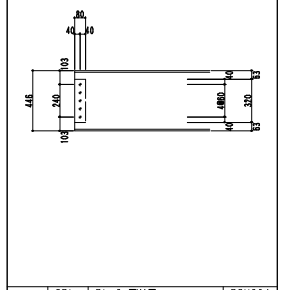

ガセット	GPL	PL-9x型切	BGUS34
	HTB	5-M20x45	

BJ12	H-450x200x9x14	12箇所

BGUS24 BGUS25 BGUS48

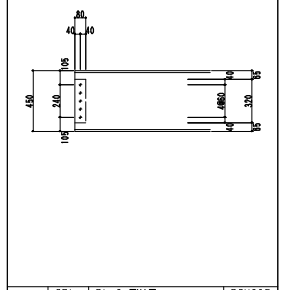

ガセット	GPL	PL-9x型切	BGUS25
	HTB	5-M20x50	

BJ13	H-496x199x9x14	22箇所

BGUS36 BGUS53 CGUS21 CGUS29
CGUS30 CGUS31

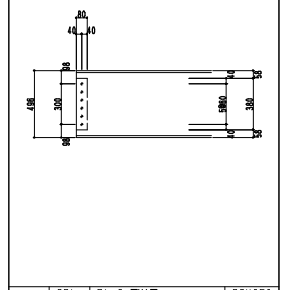

ガセット	GPL	PL-9x型切	BGUS53
	HTB	6-M20x50	

BJ14	H-596x199x10x15	38箇所

BGUS4 BGUS7 BGUS8 BGUS9
BGUS9 BGUS11 BGUS12 BGUS13
BGUS15 BGUS17 CGUS10 CGUS14
CGUS16 CGUS17 CGUS18

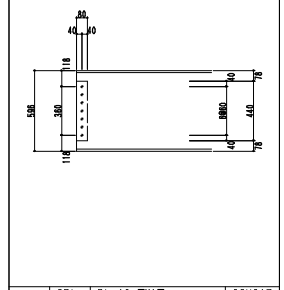

ガセット	GPL	PL-12x型切	CGUS17
	HTB	7-M20x50	

BJ15	H-390x300x10x16	16箇所

BGUS5 BGUS10 BGUS16

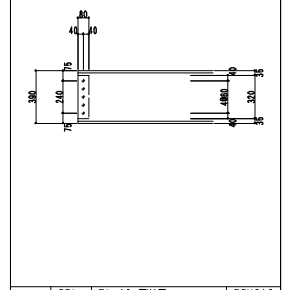

ガセット	GPL	PL-12x型切	BGUS16
	HTB	5-M20x50	

訂正事項	共通事項
△	
△	
△	
△	
△	

特記以外本表による

H.T.B	記号	H.T.B	記号	材質	
M16	※	M24	★	SS400	無印
M20	＊			SM490A	○印
M22	＋				

会社名

この枠はUSER枠の見本です
各社仕様に変更して下さい

受領印

設計年月日	工事名称	図面番号
2008. 8. 1	demo01	継-1
製図	図面名称 継手基準図	縮尺 1/20

BJ16	H-440x300x11x18	2箇所
BGUS6	BGUS14	

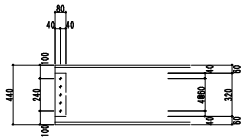

ｶﾞｾｯﾄ	GPL	PL-12x型切	BGUS14
	HTB	5-M20x55	

BJ17	H-582x300x12x17	2箇所

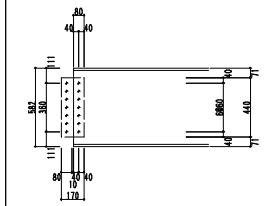

ｶﾞｾｯﾄ	GPL	PL-12x144x546	BGUS3
ｳｪﾌﾞ	SPL	2PL-12x170x440	SPL5
	ﾌｨﾗｰ		
	HTB	7-M20x65	

BJ18	H-194x150x6x9	50箇所
BGUS45 BGUS63 BGUS66 BGUS67		
CGUS28 CGUS43 CGUS44 CGUS45		
CGUS46 CGUS47 CGUS48		

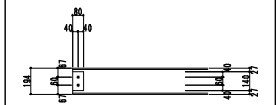

ｶﾞｾｯﾄ	GPL	PL-9x型切	CGUS46
	HTB	2-M16x40	

BJ19	H-244x175x7x11	12箇所
CGUS24	CGUS27	

ｶﾞｾｯﾄ	GPL	PL-9x110x200	CGUS24
	HTB	3-M16x40	

BJ20	H-150x75x5x7	515箇所
BGUS69 BGUS70 BGUS71 BGUS72		
BGUS73 BGUS74 BGUS75 BGUS76		
BGUS77 BGUS78 BGUS79 BGUS80		
BGUS81 BGUS82 BGUS83 BGUS84		
BGUS85 BGUS86 BGUS87 BGUS96		
BGUS97 BGUS98 BGUS99 BGUS116		

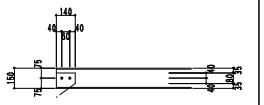

ｶﾞｾｯﾄ	GPL	PL-6x型切	BGUS116
	HTB	2-M16x35	

BJ21	H-600x200x11x17	8箇所
CGUS25	CGUS42	

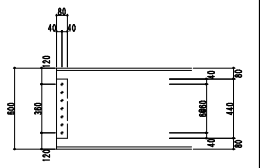

ｶﾞｾｯﾄ	GPL	PL-9x型切	CGUS42
	HTB	7-M20x50	

GJ1	○ H-582x300x12x17	94箇所
CGUS54 CGUS59 CGUS61 CGUS64		
CGUS67		

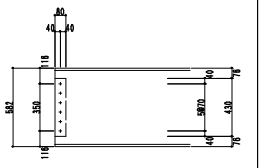

ｶﾞｾｯﾄ	GPL	○ PL-16x110x430	CGUS61
	HTB	6-M22x65	

GJ1	H-582x300x12x17	4箇所

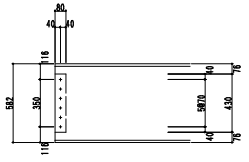

ｶﾞｾｯﾄ	GPL	○ PL-16x110x430	CGUS61
	HTB	6-M22x65	

GJ1A	H-582x300x12x17	22箇所

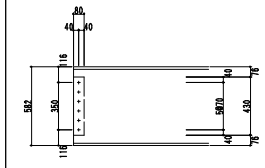

ｶﾞｾｯﾄ	GPL	PL-16x110x430	CGUS1
	HTB	6-M22x65	

GJ2	○ H-588x300x12x20	14箇所
CGUS56	CGUS61	

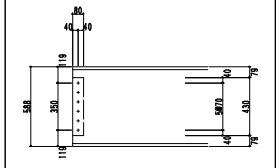

ｶﾞｾｯﾄ	GPL	○ PL-16x110x430	CGUS61
	HTB	6-M22x65	

GJ3	○ H-600x200x11x17	140箇所
CGUS58 CGUS60 CGUS63 CGUS65		
CGUS66 CGUS68		

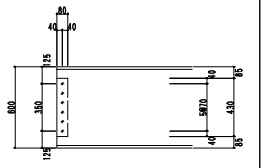

ｶﾞｾｯﾄ	GPL	○ PL-16x110x430	CGUS58
	HTB	6-M20x55	

GJ3A	H-600x200x11x17	66箇所
CGUS2	CGUS5	

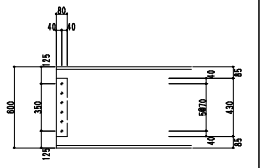

ｶﾞｾｯﾄ	GPL	PL-16x110x430	CGUS5
	HTB	6-M20x55	

GJ4	○ H-596x199x10x15	32箇所
CGUS57	CGUS58	

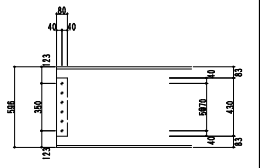

ｶﾞｾｯﾄ	GPL	○ PL-16x110x430	CGUS57
	HTB	6-M20x55	

GJ4A	H-596x199x10x15	102箇所
BGUS1 CGUS4 CGUS5 CGUS7		
CGUS8		

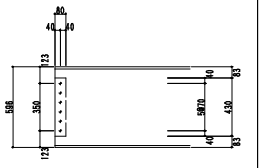

ｶﾞｾｯﾄ	GPL	PL-16x110x430	CGUS5
	HTB	6-M20x55	

GJ5	○ H-594x302x14x23	12箇所
CGUS61	CGUS62	

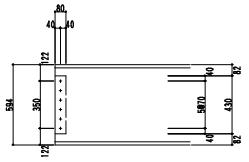

ｶﾞｾｯﾄ	GPL	○ PL-16x110x430	CGUS61
	HTB	6-M22x65	

GJ6	○ H-606x201x12x20	44箇所
CGUS55	CGUS58	

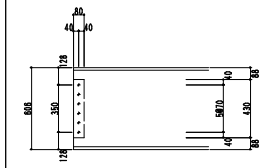

ｶﾞｾｯﾄ	GPL	○ PL-16x110x430	CGUS58
	HTB	6-M20x60	

GJ6A	H-606x201x12x20	20箇所
CGUS3	CGUS5	

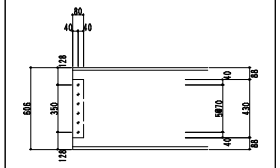

ｶﾞｾｯﾄ	GPL	PL-16x110x430	CGUS5
	HTB	6-M20x60	

GJ7A	H-500x200x10x16	10箇所

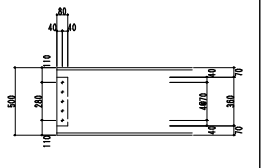

ｶﾞｾｯﾄ	GPL	PL-12x110x360	CGUS12
	HTB	5-M20x50	

GJ8A	H-496x199x9x14	20箇所
CGUS11 CGUS12 CGUS15 CGUS19		
CGUS20		

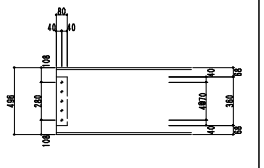

ｶﾞｾｯﾄ	GPL	PL-12x型切	CGUS19
	HTB	5-M20x50	

GJ9A	H-450x200x9x14	6箇所
BGUS2	CGUS6	

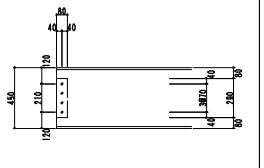

ｶﾞｾｯﾄ	GPL	PL-16x110x290	CGUS6
	HTB	4-M20x55	

GJ10A	H-400x200x8x13	2箇所

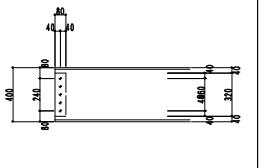

ｶﾞｾｯﾄ	GPL	PL-9x110x320	CGUS22
	HTB	5-M20x45	

訂正事項 △ △ △ △ △

共通事項

特記以外本表による

H.T.B	記号	H.T.B	記号	材質	
M16	※	M24	◆	SS400	無印
M20	＊			SM490A	○印
M22	＋				

会社名

この枠はUSER枠の見本です
各社仕様に変更して下さい

受領印

設計年月日	工事名称	図面番号
2008. 8. 1	demo01	継-2
製図	図面名称 継手基準図	縮尺 1/20

GJ11A	H-350x175x7x11	12箇所

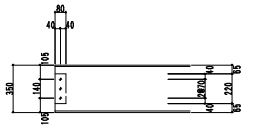

ｶﾞｾｯﾄ	GPL	PL-12x110x220	CGUS13
	HTB	3-M20x50	

GJ12A	H-300x150x6.5x9	18箇所
CGUS23 CGUS36 CGUS38 CGUS39		

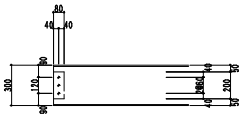

ｶﾞｾｯﾄ	GPL	PL-9x110x200	CGUS23
	HTB	3-M20x45	

GJ13A	H-244x175x7x11	4箇所
CGUS37 CGUS41		

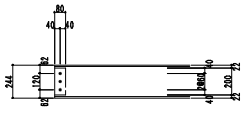

ｶﾞｾｯﾄ	GPL	PL-9x型切	CGUS37
	HTB	3-M16x40	

EJ1	□-400x400x22	4箇所

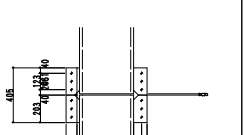

EPS	PS	8PL-16x100x203	ELP1
	HTB	24-M20x80	
SPL	SPL	8PL-16x80x405	SPL2

EJ1	□-400x400x19	5箇所

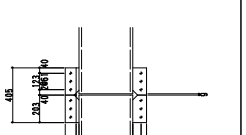

EPS	PS	8PL-16x100x203	ELP1
	HTB	24-M20x80	
SPL	SPL	8PL-16x80x405	SPL2

EJ1	□-400x400x16	25箇所

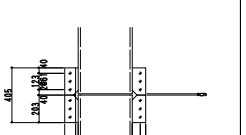

EPS	PS	8PL-16x100x203	ELP1
	HTB	24-M20x80	
SPL	SPL	8PL-16x80x405	SPL2

EJ1	□-400x400x16	9箇所

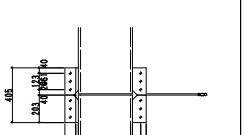

EPS	PS	8PL-16x100x203	ELP1
	HTB	24-M20x80	
SPL	SPL	8PL-16x80x405	SPL2

EJ1	□-400x400x16	9箇所

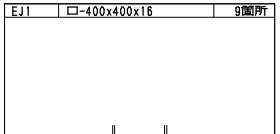

EPS	PS	8PL-16x100x203	ELP1
	HTB	24-M20x80	
SPL	SPL	8PL-16x80x405	SPL2

EJ1	□-400x400x12	4箇所

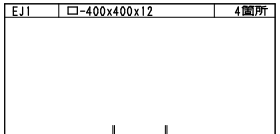

EPS	PS	8PL-16x100x203	ELP1
	HTB	24-M20x80	
SPL	SPL	8PL-16x80x405	SPL2

PJ1	H-200x100x5.5x8	10箇所
BGUS68 BGUS114		

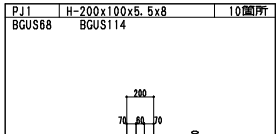

ｶﾞｾｯﾄ	GPL	PL-6x95x140	BGUS68
	HTB	2-M16x35	

PJ2	H-298x149x5.5x8	14箇所

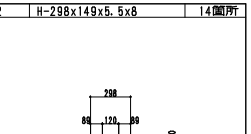

ｶﾞｾｯﾄ	GPL	PL-9x95x200	BGUS18
	HTB	3-M20x45	

PJ4	□-150x150x6	2箇所

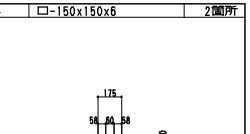

CT	形鋼	CT-175x175x7x11	CT1
ｶﾞｾｯﾄ	GPL	PL-9x95x140	GGUS1
	HTB	2-M20x45	

S1J1	M.B-20x1ﾂﾞﾏ	80箇所
VGUS30 VGUS32 VGUS33 VGUS36 VGUS37 VGUS38 VGUS39 VGUS40 VGUS41 VGUS42 VGUS45 VGUS46 VGUS51 VGUS52 VGUS55 VGUS56 VGUS72 VGUS74 VGUS92 VGUS95		

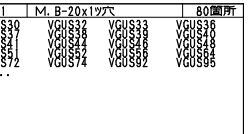

ｶﾞｾｯﾄ	GPL	PL-9x型切	VGUS32
	HTB	1-M20x50	

S2J1	M.B-12x1ﾂﾞﾏ	8箇所
VGUS99 VGUS100 VGUS101 VGUS102		

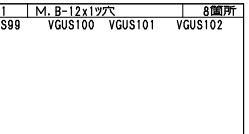

ｶﾞｾｯﾄ	GPL	PL-6x型切	VGUS100
	HTB	1-M12x35	

V1J1	2L-75x75x9	56箇所
VGUS1 VGUS3 VGUS4 VGUS6 VGUS11 VGUS12 VGUS13 VGUS14 VGUS15 VGUS16 VGUS17 VGUS18 VGUS20 VGUS21 VGUS22 VGUS27 VGUS23 VGUS24 VGUS25 VGUS26		

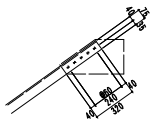

ｶﾞｾｯﾄ	GPL	PL-12x型切	VGUS25
	HTB	5-M20x60	

訂正事項 △ △ △ △ △

共通事項

特記以外本表による					
H.T.B	記号	H.T.B	記号	材質	
M16	※	M24	★	SS400	無印
M20	＊			SM490A	○印
M22	＋				

会社名

この枠はUSER枠の見本です
各社仕様に変更して下さい

受領印

設計年月日	工事名称	図面番号
2008. 8. 1	demo01	継-3
製図	図面名称 継手基準図	縮尺 1/20